

# Montana Healthcare Programs

MCG Provider Portal Training Physician Administered Drugs

#### Provider Portal Recap/Refresh

- Montana Healthcare Programs implemented the Qualitrac Portal on August 10<sup>th</sup>, 2020, for submission of Physician Administered Drug prior authorization claims.
- Providers can access the Qualitrac system via the Provider Portal using the log-in link at the top right-hand corner of the website:
  - http://www.mpqhf.org/corporate/medicaid-portal-home
- For information on how to enter a case into Qualitrac, please refer to the July 2020 Montana Medicaid: Provider Portal Training for Physician Administered Drugs (PAD) recording and/or slide deck.
  - -Training is located in the Education and Trainings section



#### Medicaid Utilization Review and Ambulance Provider Portal

#### Portal Sign In

Portal Registration

Does a code require a prior authorization?

PRIOR AUTH CHECK.



Welcome to the Mountain Pacific Medicaid Provider Portal, powered by Telligen, an Iowa-based company with extensive experience providing utilization management services.

Using this Health Insurance Portability and Accountability Act of 1996 (HIPAA)-compliant portal, providers will have 24/7 access to:

- Electronically submit new requests using "drag and drop" functionality vs. faxing or mailing documents
- · Upload supporting documentation, e.g., medical records, letters, etc.
- · Review status of pending requests
- · Review determinations (Notification of determinations are emailed to requesters.)
- · Retrieve history of previous requests, determinations and prior authorization numbers

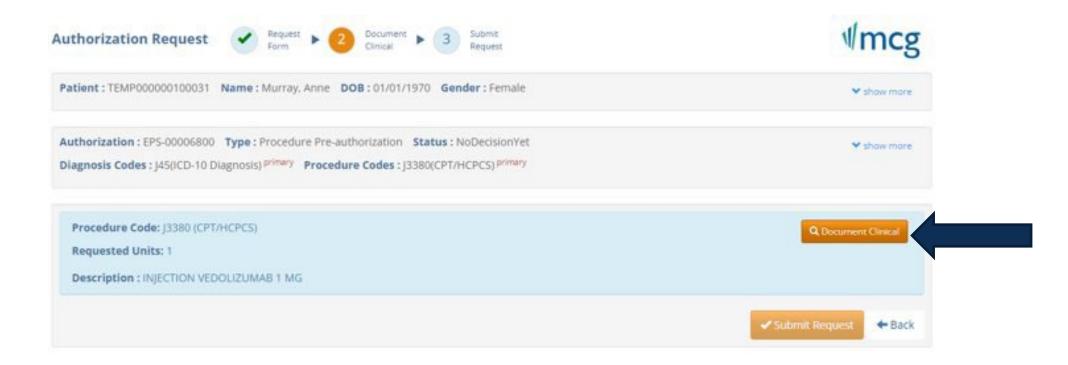
This portal provides a two-way, secure data exchange between requesting providers and Mountain Pacific. We are always looking for ways to improve our partnership with providers. Our goal is to save time and gain efficiencies, and this portal helps do that.

#### Changes

- Beginning April 10th, 2024, users will be required to verify clinical criteria through the MCG system inside the Qualitrac Portal.
- This training will replace Slide 52 in the original July 2020 Montana Medicaid: Provider Portal Training for Physician Administered Drugs (PAD) slide deck.
- Training will resume on Slide 53 in the original July 2020 Montana Medicaid: Provider Portal Training for Physician Administered Drugs (PAD) slide deck.

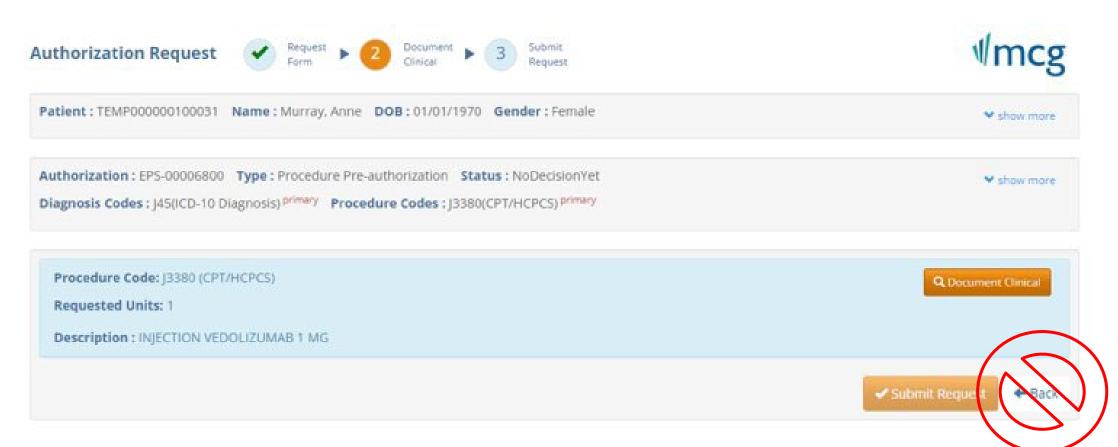
### MCG (to replace original slide 52)

- When you have entered all the requested information and click Continue, the system will take you
  to the MCG tool (formerly known as the Milliman Care Guidelines).
- State of Montana criteria has been built into the MCG tool and applies to the Physician Administered Drug requests.
- Click Document Clinical to enter criteria.

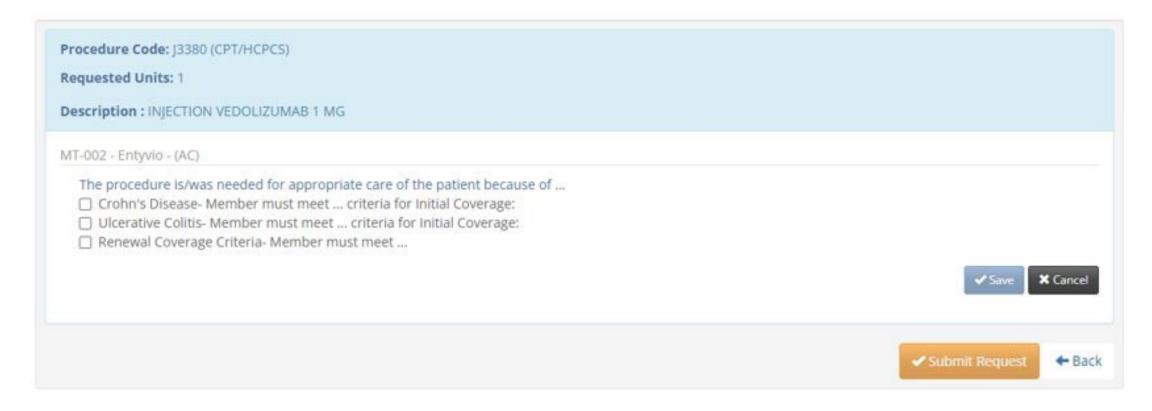


#### MCG

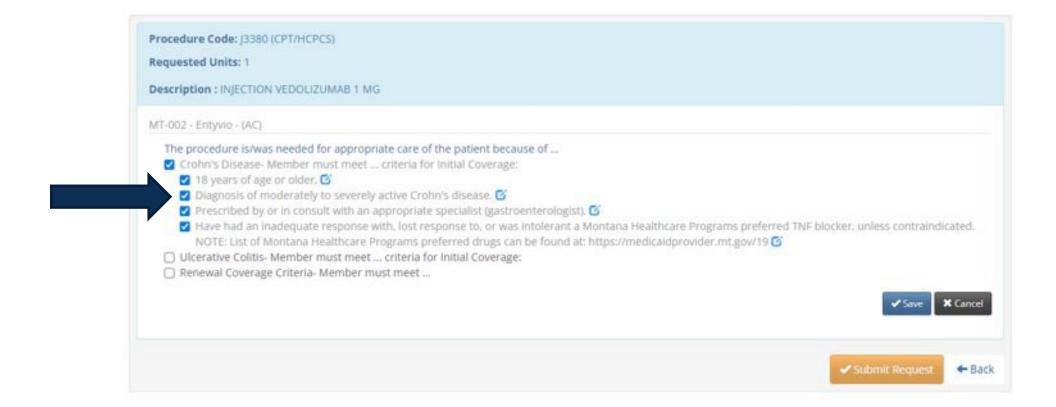
- IMPORTANT NOTE: Previously, selecting Back allowed bypass of the MCG tool.
- Do not select this option anymore.
- Documentation of criteria will be required to review prior authorization. If the case is submitted without criteria, it will be returned.



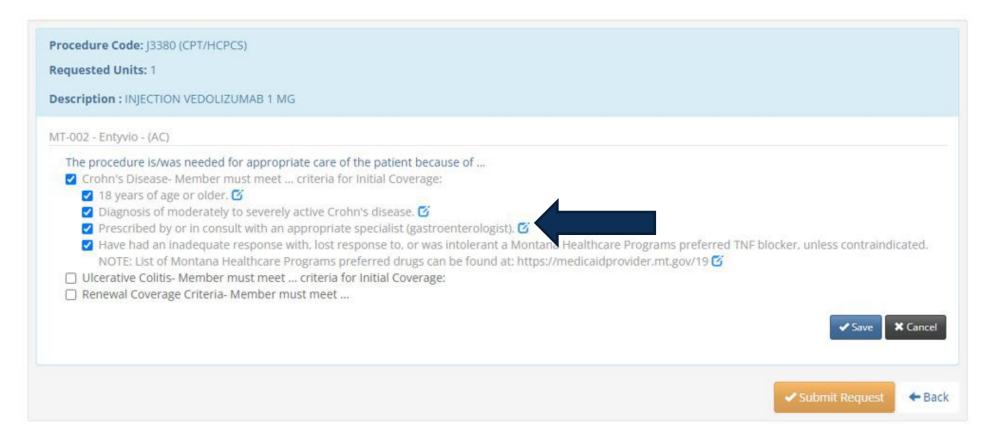
- Determine the clinical criteria applicable for the member.
  - If the medication has multiple indications, indications will be listed separately in the guidelines.
  - If the medication has initial coverage criteria and renewal coverage criteria, both will be listed separately in the guidelines.



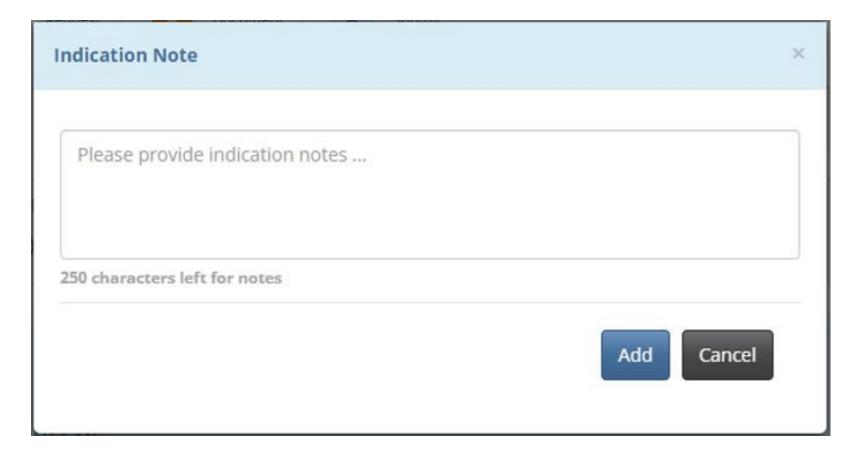
- Select the clinical criteria applicable to the member by selecting the check-box.
- When a check-box is selected, additional criteria may be required for that option. If applicable, a
  drop-down list will open, providing additional criteria to select.
- Do not select criteria and/or indications that do not apply to the member.



- At the end of every criteria line is the notepad icon.
- This icon allows the provider to leave notes for the reviewer.
- Utilizing the note feature will help expedite the review and decrease the number of requests for information sent.
- Multiple notes can be left per review.



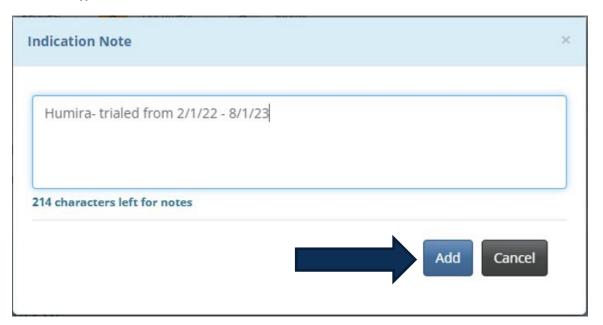
- When the notepad icon is selected, a box called Indication Note will pop-up.
- Be as detailed as possible when entering notes for the reviewer.
- Enter as many notes as necessary for the reviewer.



#### **Indication Note Examples**

- Example #1:
  - A provider can leave a note to the reviewer indicating a previously trialed medication and dates the medication was trialed.
- Example #2:
  - A provider can leave a note to the reviewer indicating the page number in chart notes that the criteria can be found
- When finished with the message to the reviewer, select Add.

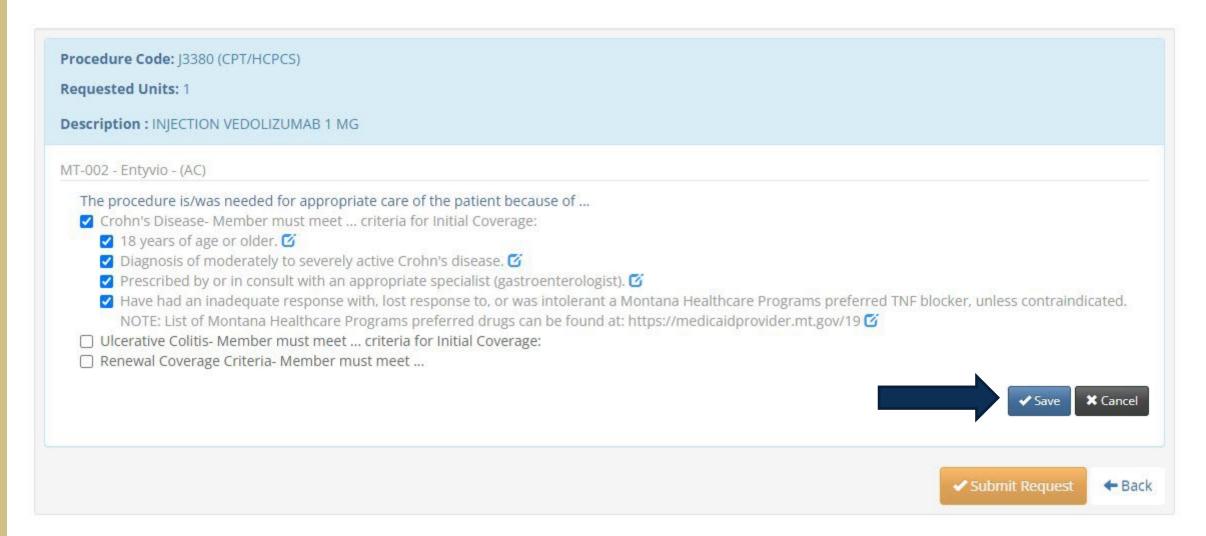
#### Note #1



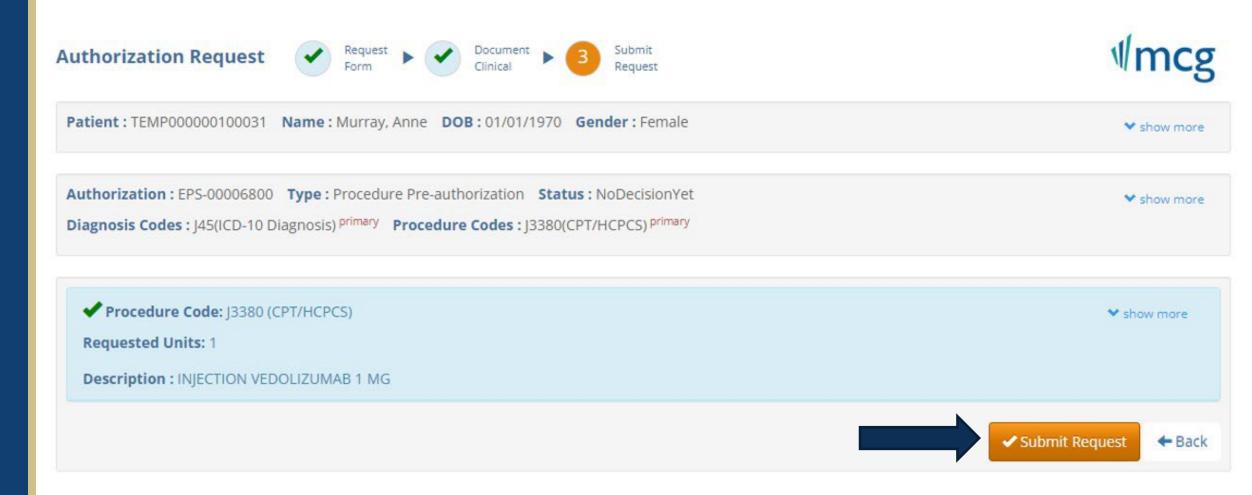
#### Note #2



When all criteria applicable to the member has been selected, select Save.



The screen will refresh. Once it does, select Submit Request.



#### **Important Information**

• Website:

http://www.mpqhf.org/corporate/medicaid-portal-home/

Call us:

Portal technical assistance - 1-800-219-7035